



January 24, 2022

The National Stock Exchange of India Limited Exchange Plaza", 5th Floor, Plot No. C/1, G Block, Bandra-Kurla Complex, Bandra (East), Mumbai – 400 051

NSE Symbol: APOLLOPIPE

Department of Corporate Services/Listing BSE Limited Phiroze Jeejeebhoy Towers, Dalal Street, Fort, Mumbai – 400 001

SCRIP Code: 531761

Dear Sir/Madam,

Sub: Outcome of the Board Meeting held on January 24, 2022

Ref.: <u>Regulation 30 and 33 of SEBI (Listing Obligations and Disclosure Requirements) Regulations,</u> 2015 (the "Listing Regulations") read with SEBI circular No. CIR/CFD/CMD/4/2015 dated September 9, 2015 ("Relevant Circular")


I. In terms of Regulation 30 read with Regulation 33 of the Listing Regulations and the relevant circular, we would like to inform you that the Board of Directors of the Company in its meeting held today i.e., Monday, January 24, 2022, which commenced at 12:30 P.M. and concluded at <u>3:10</u> P.M., *inter alia*, considered and approved Un-audited Financial Results for the quarter and nine months ended December 31, 2021, which had been duly reviewed and recommended by the Audit Committee and took note of the Limited Review Report issued by the Statutory Auditors on the said results.

II. Enclosed are the following documents in respect of the items transacted in the meeting:

- 1. The Un-audited Financial Results of the Company for the quarter and nine months ended December 31, 2021.
- 2. Limited Review Report on the above referred Un-audited Financial Results, issued by M/s VAPS and Company, Chartered Accountants, the Statutory Auditors.
- 3. Stock Exchange Release for the financials.
- 4. Earnings Presentation on the financials.

III. This disclosure along with the enclosures shall be made available on the website of the Company viz. <u>www.apollopies.com.</u>

Kindly take the same on your records.



Encl: A/a

APOLLO PIPES LIMITED

Regd. Office : 37, Hargobind Enclave, Vikas Marg, Delhi-110092, India Corporate Office : A-140, Sector 136, Noida (U.P.) - 201301 Manufacturing Unit : Dadri (U.P.), Sikandrabad (U.P.), Ahmedabad (Gujarat), Tumkur (Karnataka), India **Toll Free No.: 1800-121-3737** info@apollopipes.com | www.apollopipes.com | CIN : L65999DL1985PLC022723

APOLLO PIPES LIMITED

CIN: L65999DL1985PLC022723 Regd. Office.: 37, Hargobind Enclave, Vikas Marg, Delhi - 110092

Corp Office: A-140. Sector 136. Noida-201301

corp	Office.	A-140,	Sector	150,	1 voiua	201501	

					(1	Rs. In Lakh, except EPS	
Particulars	Quarter ended Dec 31, 2021 (Unaudited)	Quarter ended Sep 30, 2021 (Unaudited)	Quarter ended Dec 31, 2020 (Unaudited)	Nine Months ended Dec 31,2021 (Unaudited)	Nine Months ended Dec 31,2020 (Unaudited)	Year ended March 31, 2021 (Audited)	
Income				Sector Street, S			
Revenue from operations	19,084.59	20,816.52	12,805.99	53,662.11	34,387.06	51,806.83	
Other income and other gains/(losses)	117.41	12.36	185.83	272.38	592.93	841.14	
Total Income	19,201.99	20,828.88	12,991.83	53,934.49	34,979.99	52,647.98	
Expenses:							
Cost of Materials consumed	13,333.66	15,820.19	8,778.22	39,474.80	22,834.73	35,459.4	
Purchase of Stock-in-Trade	244.56	276.86	251.16	610.77	462.56	619.20	
Changes in inventories of finished goods, work-in- progress and Stock-in-Trade	347.28	(839.41)	(1,108.07)	(1,037.77)	288.89	101.07	
Employee Benefit Expense	1,111.82	1,008.10	797.65	2,985.10	2,070.10	`2,926.16	
Financial Costs	76.04	71.58	63.67	253.48	346.58	436.26	
Depreciation and Amortization	665.08	617.92	441.45	1,855.29	1,181.39	1,762.34	
Other Expenses	1,884.64	1,955.76	1,538.55	5,127,90	4,010.59	5,276.39	
Total expenses	17,663.09	18,911.00	10,762.63	49,269.57	31,194.84	46,580.82	
Profit before tax	1,538.90	1,917.88	2,229.20	4,664.93	3,785.15	6,067.15	
Exceptional Items		NO STATES	-	19. Con 19. Con 19.	100 C 100 C 100 C 100 C		
Profit before tax (after exceptional)	1,538.90	1,917.88	2,229.20	4,664.93	3,785.15	6,067.15	
Tax expense:		9.300 - 983				AN AN AN AN AND	
Current tax	432.82	525.52	608.02	1,319.11	1,025.58	1,626.66	
Deferred tax	(29.93)	(13.07)	(12.21)	(70.73)	(24.36)	(6.93	
Total Tax Expense	402.89	512.45	595.81	1,248.39	1,001.23	1,619.72	
Net Profit for the period	1,136.01	1,405.43	1,633.39	3,416.54	2,783.92	4,447.43	
Other Comprehensive Income (after tax)	3.68	3.68	(1.86)	11.04	(5.58)	14.26	
Total Comprehensive Income for the period	1,139.69	1,409.11	1,631.53	3,427.58	2,778.35	4,461.69	
Paid up Equity Share Capital, of Rs. 10 each	3,932.82	1,310.94	1,310.94	3,932.82	1,310.94	1,310.94	
Total No. of Shares	393.28	131.09	131.09	393.28	131.09	131.09	
Face Value per share	10	10	10	10	10	10	
Earnings per share	Pile 1	A COLUMN AND A COLUMN		1.1.		San and the Contract	
Basic(Rs.)	2.89	3.56	4.15	8.69	7.08	8.77	
Diluted(Rs.)	2.89	3.56	4.15	8.69	7.08	8.77	

1) The statement of Unaudited financial results (' The Statement") of Apollo Pipes Limited ("the Company") for the quarter & Nine Months ended Dec 31, 2021 has been reviewed by the Audit Committee and approved by the Board of Directors (" The Board") of the Company at their respective meetings held on 24th January 2022.

2) The Statement has been prepared in accordance with Indian Accounting Standard 34 "Interim Financial Reporting", prescribed under section 133 of the Companies Act, 2013 and in terms of Regulation 33 of the SEBI (Listing Obligations and Disclosure Requirements) Regulations, 2015 (SEBI Regulations).

3) The Company operates in one segment i.e. Manufacturing and Trading of Plastic Pipes, Fittings & Allied Products . Hence, no separate segment disclosures as per "Ind AS 108 : Operating Segments" have been presented as such information is available in the statement.

4) The Management has made the assessment of possible impact of Covid 19 on its liquidity, recoverable values of its financial & non-financial assets and has concluded that there are no significant adjustments required in the financial results. Further, the Management will continue to closely monitor any material changes to future economic conditions.

5) The Code on Social Security, 2020 ('Code') relating to employee benefits during employment and post-employment benefits received Presidential assent in September 2020. The Code has been published in the Gazette of India. However, the date on which the Code will come into effect has not been notified. The Company will assess the impact of the Code when it comes into effect and will record any related impact in the period the Code becomes effective.

6) During the quarter ended 31 Dec 2021, the Company on 06 Dec 2021 allotted 2,62,18,804 bonus equity shares of Rs. 10 each as fully paid-up bonus equity shares, in the proportion of 2 (Two) equity share of Rs. 10/- each for every 1 (One) existing equity shares of Rs. 10/- each to the eligible members whose names appeared in the register of members/list of beneficial owners as on 04 Dec 2021, i.e., record date. Accordingly, earnings per share of comparative periods presented has been calculated based on number of shares outstanding in respective periods, as increased for issuance of bonus shares.

7) Previous year/period figures have been regrouped/ recast, wherever necessary, to make them comparable.

8) Results of the company will be available on the website of the company.

By Order of the Board of Directors

Sameer Gupta Sameer Gupta Managing Director DIN: 00005209 Date: 24-January-2022 Place: Noida

SIPE,

Chartered Accountants

VAPS & COMPANY

A : C-42, South Extension Part-II New Delhi - 110 049 T : 011-41641415 / 41645051 F : 011-41644896 W : www.vaps.co.in E : info@vaps.co.in

LIMITED REVIEW REPORT

To, The Board of Directors of M/S Apollo Pipes Limited

We have reviewed the accompanying statement of unaudited financial results of M/S Apollo Pipes Limited ('the Company'), for the third quarter and nine months ended December 31, 2021, attached herewith, being submitted by the Company pursuant to the requirement of Regulation 33 of the SEBI (Listing Obligations and Disclosure Requirements) Regulations, 2015.

The preparation of the Statement in accordance with the recognition and measurement principles laid down in Indian Accounting Standard 34 (Ind AS 34) for Interim Financial Reporting, prescribed, under Section 133 of the Companies Act, 2013 read with relevant rules issued thereunder is the responsibility of Company's management and has been approved by the Board of Directors of the Company. Our responsibility is to express a conclusion on the Statement based on our review.

We conducted our review in accordance with the Standard on Review Engagement (SRE) 2410, Review of Interim Financial Information performed the Independent Auditor of the Entity issued by Institute of Chartered Accountants of India. This standard requires that we plan and perform the review to obtain moderate assurance as to whether the financial results are free of material misstatement(s). A review is limited to primarily to inquire of Company personnel and analytical procedures applied to financial data and thus provide less assurance than an audit. We have not performed an audit and accordingly, we do not express an audit opinion.

Based on our review conducted as above, nothing has come to our attention that cause us to believe that the accompanying statement prepared in accordance with the recognition and measurement principles laid down in the applicable Indian Accounting Standards ('Ind AS') specified under Section 133 of the Companies Act, 2013 read with relevant rules issued thereunder and other recognized accounting practices and policies has not disclosed the information required to be disclosed in terms of Regulation 33 of SEBI (Listing Obligations and Disclosure Requirement) Regulations, 2015, including the manner in which it is to be disclosed, or that it contains any material misstatement.

For VAPS & COMPANY Chartered Accountants Firm Reg No. 003612N

(P. K. JAIN) Partner M. No. 082515 UDIN: 22082515AAAAAG6220

Place: Noida Date: January 24, 2022.







Apollo Pipes Limited

A- 140, Sector 136. Noida, Uttar Pradesh- 201301

Q3FY22

Sales volume higher by 9% Y-o-Y to 12,520 MTPA EBITDA declined by 15% Y-o-Y to Rs. 21.6 crore PAT declined by 30% Y-o-Y to Rs. 11.4 crore

Noida, Jan 24, 2022: Apollo Pipes Limited, among the top 10 leading piping solution providing Company in India, announced its financial results for the quarter and full year ended Dec 31, 2021.

Financial Performance Highlights

Performance Review for Q3FY22 vs. Q3FY21

- Sales Volume higher by 9% to 12,520 tons from 11,445 tons
- Revenue higher by 49% to Rs. 190.8 crore compared to Rs.128.1 crore
- EBITDA declined by 15% to Rs. 21.6 crore as compared to Rs.25.5 crore
- Net Profit after Tax declined by 30% to Rs. 11.4 crore compared to Rs. 16.3 crore

Performance Review for 9MFY22 vs. 9MFY21

- Sales Volume higher by 9% to 37,440 tons from 34,346 tons
- Revenue higher 56% to Rs. 536.6 crore from Rs. 343.9 crore
- EBITDA higher by 38% to Rs. 65 crore compared to Rs. 47.2 crore
- Net Profit after Tax up by 23% to Rs. 34.2 crore compared to Rs. 27.8 crore



Management's Message

Commenting on the Company's performance for Q3 & 9MFY22, Mr. Sameer Gupta, Managing Director, Apollo Pipes said,

"We have reported an encouraging performance during the quarter despite soft demand in consumption over the domestic markets. During the quarter, our sales volume grew by 9% YoY to 12,520 MTPA and 9MFY22 sales volume grew by 9%, 37,440 tons driven by a healthy contribution from the cPVC, HDPE pipe and value-added product segment of Fittings. Cost-optimization measures and improved contribution from the high-margin fittings segment further resulted in a better gross margin performance during the quarter.

From an operational standpoint, our existing manufacturing facilities at Dadri, Ahmedabad, Tumkur and Raipur are operating at steady utilization levels and we remain confident of further improving it to the optimal levels in the quarters ahead. I am also happy to share that our Greenfield facility at Raipur is now operationalized as per our commitment. We are also progressing on our brownfield expansion plans at the three plants of Dadri, Ahmedabad and Tumkur. In addition, our latest range of Water Storage Tanks are seeing strong acceptance in the domestic market and accordingly, we have already doubled the capacity for this product at our plant in Sikandarabad (Dadri) and also 1 unit each at Tumkur and Raipur. So, on the whole, the planned capacity additions should enable us to deliver improved sales momentum, going forward.

Looking ahead, the various pro-growth measures undertaken by the Government, especially in the rural, infrastructure and agricultural space should lead to better demand and consumption of our products in the domestic market over the medium-to-longer term. We are confident that once the macro-situation normalizes, we should be able to deliver strong and sustainable growth, going forward."



About the Company

Apollo Pipes (BSE: 531761; NSE: APOLLOPIPE), is among the top 10 leading piping solution providing Company in India. Headquartered in Delhi, the Company enjoys strong brand equity in the domestic markets. With more than 3 decades of experience in the Indian Pipe Market, Apollo Pipes holds a strong reputation for high quality products and an extensive distribution network.

Equipped with state-of-the-art infrastructure, the Company operates large manufacturing facilities at Dadri and Sikandarabad in UP, Ahmedabad – Gujarat, Tumkur – Karnataka and Raipur-Chhattisgarh with a total annual capacity of 125,200 MTPA. The multiple and efficient product profile includes over 1,500 product varieties of cPVC, uPVC, and HDPE pipes, Water storage tanks, PVC taps, fittings and solvents of the highest quality. The products cater to an array of industrial applications such as Agriculture, Water Management, Construction, Infrastructure, and Telecom ducting segments. The Company's extensive distribution network spreads across 600+ channel partners.

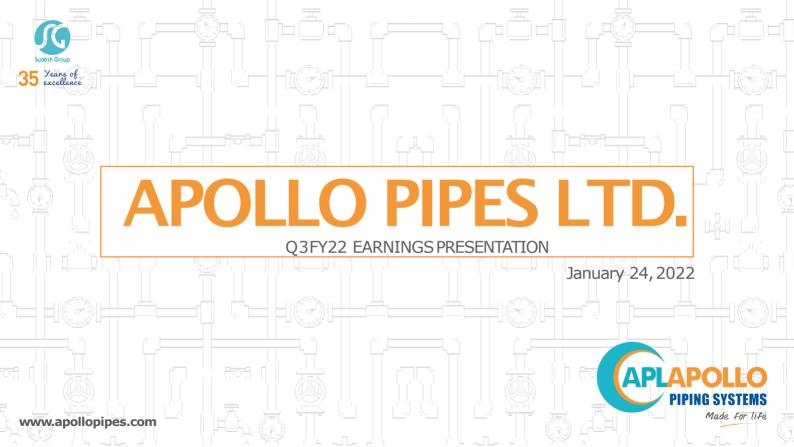
For more information about us, please visit www.apollopipes.com or contact:

A. K. Jain Apollo Pipes Ltd Tel: +91 120 658 7777 Email: akjain@apollopipes.com

DISCLAIMER:

Certain statements in this document that are not historical facts are forward looking statements. Such forwardlooking statements are subject to certain risks and uncertainties like government actions, local, political or economic developments, technological risks, and many other factors that could cause actual results to differ materially from those contemplated by the relevant forward-looking statements. Apollo Pipes Limited will not be in any way responsible for any action taken based on such statements and undertakes no obligation to publicly update these forward-looking statements to reflect subsequent events or circumstances.





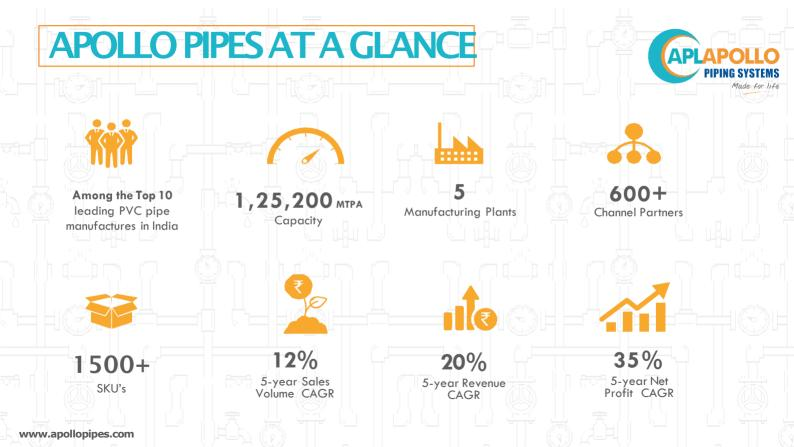
Safe Harbour

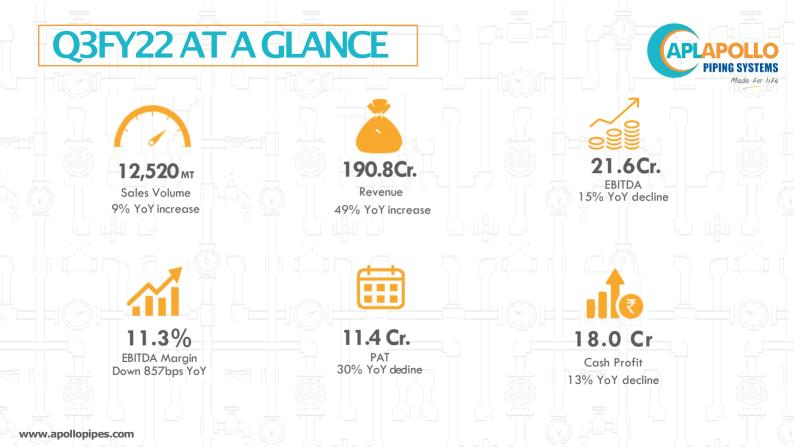
Except for the historical information contained herein, statements in this presentation and the subsequent discussions, which include words or phrases such as "will", "aim", "will likely result", "would", "believe", "may", "expect", "will continue", "anticipate", "estimate", "intend", "plan", "contemplate", seek to", "future", "objective", "goal", "likely", "project", "should", "potential", "will pursue", and similar expressions of such expressions may constitute " forward- looking statements". These forward looking statements involve a number of risks, uncertainties and other factors that could cause actual results to differ materially from those suggested by the forward-looking statements. These risks and uncertainties include, but are not limited to our ability to successfully implement our strategy, our growth and expansion plans, obtain regulatory approvals, our provisioning policies, technological changes, investment and business income, cash flow projections, our exposure to market risks as well as other risks. The Company does not undertake any obligation to update forward-looking statements to reflect events or circumstances after the date thereof.











PRESENCE ACROSS SECTORS





Aariculture Seament

- Casing pipes •Drip irrigation &
- Sprinkler system
- Bore well pipes



- Water Management Segment
- •Hot & cold potable water distribution & transportation
- •Residential, commercial installations



Construction Segment Sanitation & Sewage pipes Plumbing Pipes

Cons Aline Const Anna Bara Anna B

🚱 arous 💧 life 🛤 6.1 Cm & 8 C = 10.16



Oil & Gas Segment

 Conveying edible oils and chemicals & corrosive fluids



Guyouo

Apollo Pipes - Key Focus Area

PRODUCT PORTFOLIO

Diversified Basket of 1,500+ Products



CPVC Pipes & Fittings

uPVC Pipes & Fittings | uPVC Column Pipes | SWR Drainage Pipes | uPVC Pressure Pipes Well Casing Pipes | Underground Drainage Pipes



HDPE Pipes & Sprinkler System



SUCCESS MILESTONE

2013-15

capacity

fittinas.

Started manufacturing

Commenced CPVC

Pipes & fittings using

Kemone, France resin

Started manufacturing

uPVC gari and SWR

uPVC Plumbing Pipes fittings with 180 MTPA

2005-10 Started manufacturing

- HDPE pipes Setup new plant at . Dadri-UP of capacity -21000 MTPA
- 1st Company to start manufacturing of patented uPVC column pipes in North India

2000

 Commercial PVC pipe manufacturing operations. Established 3600 MTPA in Sikanderabad, U.P.

2017

 Largest plastic piping solution company Installed capacity of molding division enhanced to 2 700 MTPA

2016

- First in North India to install 900kg/hr PVC extension line
- Expanded capacity by 10.000 MTPA
- Took total available capacity to 50,000 MTPA

2018 Purchased a land with

- develop Apollo Pipes Corporate office Introduced a brand new product range of faucets, taps, showers
- and accessories
- building in Noida to

2019

 Concluded promoter infusion of Rs. 142 crore through issuance of Equity Shares and fully convertible warrants on Preferential basis

2020-21 Concluded the strategic

APLAPOLLO

PIPING SYSTEMS

Made for life

acquisition of Kisan Mouldings' manufacturing unit in Bengaluru Successful listing of Company's shares on NSE Started Manufacturing Water tank, Solvent, Bath Fittings and faucets

Robust 5-year CAGR (FY17 - FY21) 12% 25% Growth in Sales Volume

Growth in EBITDA

35% Growth in PAT



Our Environment, Social, Governance and Safety Policy

Made for life

Cost Savings and Energy conservation are one of the key focus areas for Apollo Pipes

- Installed rooftop solar plant at Dadri for optimum utilsation of energy
- Evaluating opportunities to install rooftop solar plants at Ahmedabad and Bengaluru in the near future
- Organized various awareness programmes for Shop-floor manpower to ensure optimum utilization of energy across plants
- Complete in-house set-up for re-use of Polymer Waste ensuring nil environmental pollution

Social Welfare of the Society

- Funds and efforts towards Education and Welfare of orphaned and abandoned children and Health Care of the unprivileged
- Associated with Bharat Lok Shiksha Parishad ("BLSP") and FCS Foundation to include scholarship programme for meritorious students who are socially backward and under-privileged

Effective safety policy and regular safety audits conducted regularly

- RO and water softening plant facilitating safe consumption of water
- Regular workshops & training for machine operations / handling & safety
- Mechanized Finished Goods movement
- Usage of masks and safety gears for plant personnel
- Highest standards of corporate governance practices
 - Maintains high levels of transparency, accountability in all its interactions with its stakeholders including shareholders, employees, lenders and the government

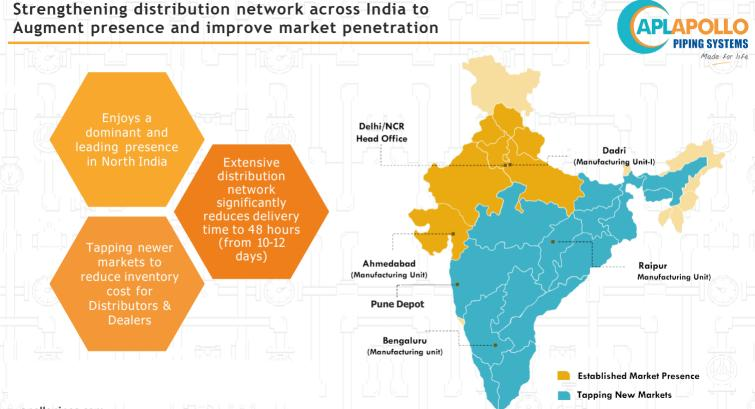


GROWTH LEVERS

Key Business Strength



ΔΡΙΔΡ



Diversified Product Portfolio with total offerings at 1,500+, Aiming to achieve 2,500+ products to the basket

- Range of products manufactured at the technologically-advanced manufacturing facility at Dadri & Sikandrabad at U.P., Ahmedabad at Gujarat & Tumkur (Banglore) at Karnataka and Raipur at Chattisgarh.
- Launched 'Plastic Faucets, Taps and Showers' in the domestic market to drive higher brand visibility through New Products
- Successfully added Water Storage Tanks to our product Portfolio











•





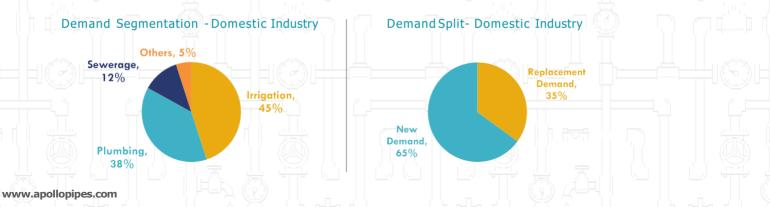
MACRO GROWTH DRIVERS

<u>vww.apollopipes.com</u>

PVC Pipe Industry

The Indian PVC pipes and fittings market expected to register 15% CAGR during FY22 - FY26

- The domestic plastic pipes industry size at ~ ₹ 340Bn
- Organized players account for ~60% market share
- Key features of plastic pipes against other pipes
 - Lightweight
 - Ease of transportation
 - Longer life span
- Key growth drivers:
 - Government's push for cleanliness and sanitation to boost water management sector
 - Increased Building of affordable houses and growing housing demand
 - Requirement for infrastructure for irrigation and water supplies



Made for life

At the Forefront of multiple sector trends



Urban Infrastructure & Construction



- Infrastructure push plumbing and distribution requirements
- Water Management, Waste Management, Water Drainage & Sewerage System
- 'Housing for All' scheme and 'Smart Cities' scheme to drive demand
- GoI targeted construction of 20M and 40M houses in urban and rural areas, by 2022
 - One unit in the urban area nearly consumes 200 kg of PVC products
 - Rural house consumes ~75kg

Water Management



- Rehabilitation of aging pipelines and installation of new pipes in transportation of liquids offers a significant opportunity
- Government focus on providing clean water, clean cities with wellorganized plans for sewage removal and efficient transport facilities
- National Rural Drinking Water Mission (NRDWM) to create a safe drinking water program

Agriculture Focus



- Improving irrigation schemes for farmers
- Water Table Depletion increase in bore well activities leading to higher demand of larger diameter pipes
- Increase in land under irrigation for food production
- Increasing agriculture focus will have better demand for irrigation and thus demand for PVC pipes



FUTURE OUTLOOK









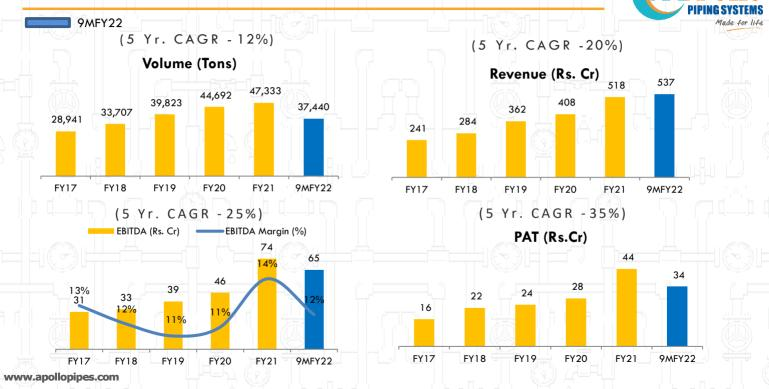
Strengthen foothold in existing markets of North and Western India Undertake a phase-wise capacity expansion at the existing facilities over the next few quarters Successfully integrate inorganic acquisition in the South 1

Register solid growth in volumes – targeting volume growth of around 25%+ CAGR Penetrate and establish footprint into neighboring markets in Central and Eastern India Improve utilization at the existing manufacturing plants at Dadri and Ahmedabad

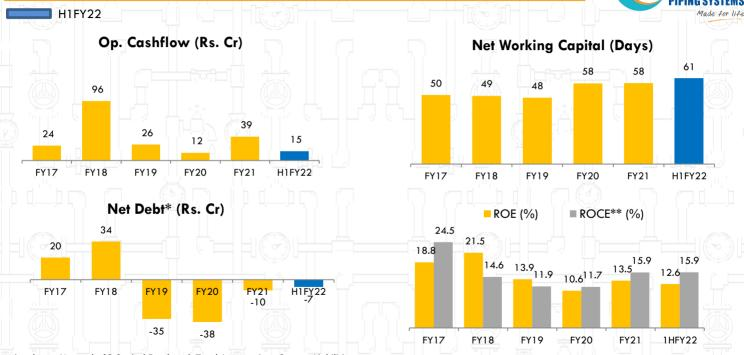


OPERATIONAL & FINANCIAL HIGHLIGHTS

Financial Trend

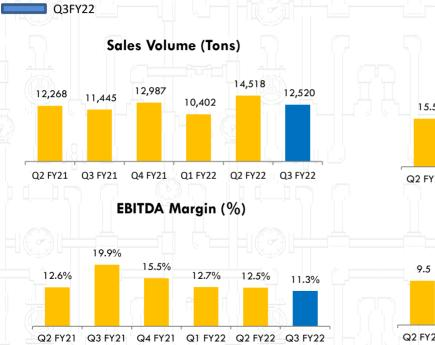


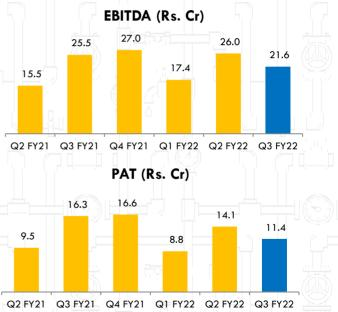
Financial Trend



*Negative due to Net cash, ** Capital Employed: Total Assets minus Current Liabilities www.apollopipes.com

Quarterly Performance





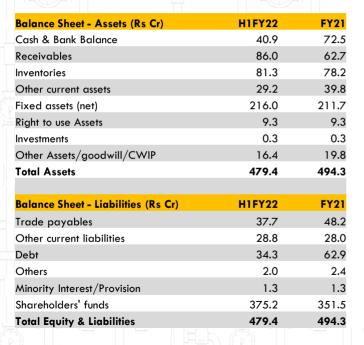
Made for life

Abridged P&L Statement



Particulars	Q3 FY22	Q2FY22	Q3 FY21	Y-o-Y Shift	Q-o-Q Shift	9M FY22	9M FY21	Y-o-Y Shift
Net Revenue from Operations	190.8	208.2	128.1	49%	-8%	536.6	343.9	56%
Total Expenditure	169.2	182.2	102.6	65%	-7%	471.6	296.7	59%
Raw Material expenses	139.3	152.6	79.2	76%	-9%	390.5	235.9	66%
Employee benefits expense	11.1	10.1	8.0	39%	10%	29.9	20.7	44%
Other expenses	18.8	19.6	15.4	22%	-4%	51.3	40.1	28%
EBITDA	21.6	26.0	25.5	-15%	-17%	65.0	47.2	38%
EBITDA margin (%)	11%	12%	20%	-857	-113	12%	14%	-16
Other Income	1.2	0.1	1.9	-37%	850%	2.7	5.9	-54%
Finance Costs	0.8	0.7	0.6	19%	6%	2.5	3.5	-27%
Depreciation and Amortization	6.7	6.2	4.4	51%	8%	18.6	11.8	57%
PBT	15.4	19.2	22.3	-31%	-20%	46.6	37.9	23%
Tax expense	4.0	5.1	6.0	-32%	-21%	12.5	10.0	25%
PAT	11.4	14.1	16.3	-30%	-19%	34.2	27.8	23%
PAT margin (%)	6%	7%	13%	-680	-80	6%	8%	-173
EPS Basic (Rs.)	2.9	3.6	4.2	-30%	-19%	8.7	7.1	23%

Abridged Balance Sheet and Cash Flow Statement



Cash Flow Statement (Rs Cr)	H1FY22	FY21
EBITDA	43.4	74.2
Changes in Accounts receivables	-23.4	-3.3
Changes in Inventory	-3.1	4.2
Other WC changes	2.9	-33.7
Others	1.5	10.0
Ταχ	-6.8	-12.9
Operating cash flow	14.6	38.5
Interest	-1.9	-4.4
Residual cash flow	12.7	34.1
Fixed assets	-20.7	-68.8
Investments	5.0	6.5
Free cash flow	-3.0	-28.2
Dividend payments	0.0	0.0
Capital increase	0.0	0.0
Net change in cash flow	-3.0	-28.2
Net debt beginning	-9.6	-38.0
Debt Repayment	-28.5	-27.2
Net debt end	-6.5	-9.6

Made for life



CONCLUSION

Key Takeaways



APLAPOLLO

About Us

Apollo Pipes (BSE: 531761; NSE: APOLLOPIPE), is among the top 10 leading piping solution providing Company in India. Headquartered in Delhi, the Company enjoys strong brand equity in the domestic markets. With more than 3 decades of experience in the Indian Pipe Market, Apollo Pipes holds a strong reputation for high quality products and a an extensive distribution network. ΔΡΙΔΡΟΠΟ

For further information.

Email: akjain@apollopipes.com

Please contact:

Ajay K Jain

Apollo Pipes Ltd

Mude for life

Equipped with state-of-the-art infrastructure. the Company operates large manufacturing facilities at Dadri – UP, Ahmedabad – Guiarat Tumkur – Karnataka, and Raipur-Chhattisgarh with a total capacity of 1,25,200 MTPA. The multiple and efficient product profile includes over 1,500 product varieties of cPVC, uPVC, and HDPE pipes, PVC taps and fittings of the highest quality. The products cater to an array of industrial applications such as Agriculture, Water Management, Construction, Infrastructure, and Telecom ducting segments. The Company's extensive distribution network spreads for about 600+ channel partners.

